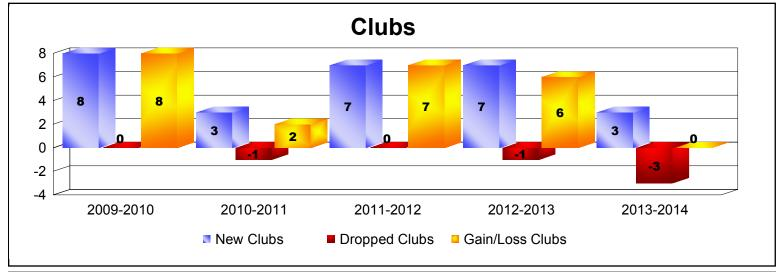
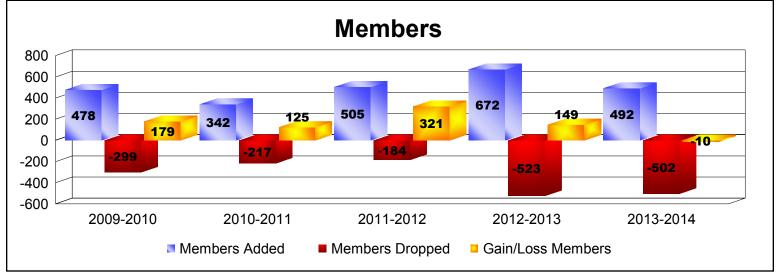
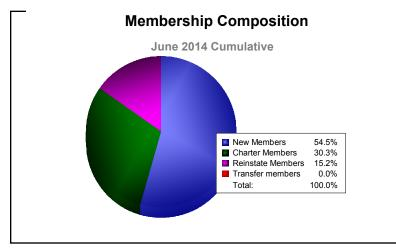
District 318 B

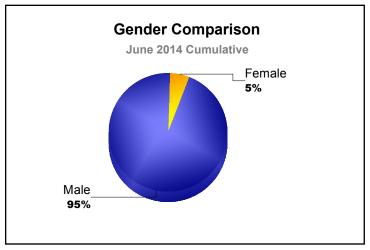
As of June 2014 Cumulative

Year	New Clubs	Dropped Clubs	Gain/ Loss Clubs	New Members	Charter Members	Reinstate Members	Transfer Members	Total Member Added	Total Members Dropped	Gain/ Loss Members
2009-2010	8	0	8	233	194	49	2	478	-299	179
2010-2011	3	-1	2	214	106	18	4	342	-217	125
2011-2012	7	0	7	256	215	33	1	505	-184	321
2012-2013	7	-1	6	232	205	233	2	672	-523	149
2013-2014	3	-3	0	268	149	75	0	492	-502	-10
Average	6	-1	5	241	174	82	2	498	-345	153









MBR0065 Page 1 of 1 9/2/2014 12:31:33PM